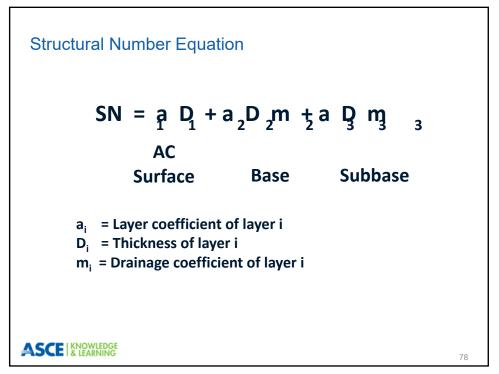




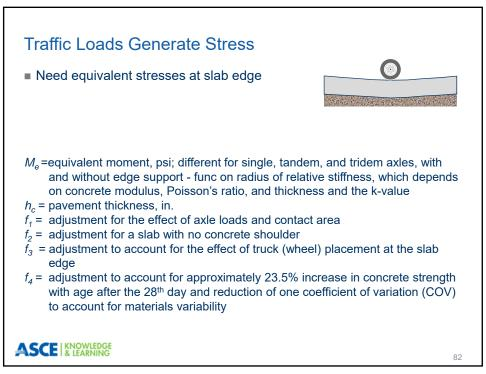
Surrogate for resilient modulus	
Surrogate for resilient modulus	
Material	SLC
New and Recycled Hot Mix	0.42
Existing Hot Mix	0.14 to 0.28
Cold In-Place Recycled Mix	0.28 to 0.38
RAP/Granular Blend Expanded Asphalt Stabilized	0.20 to 0.25
Cold Mix Asphalt	0.11 to 0.24
Granular Base	0.14
Pulverized Asphalt and Granular Base	0.10 to 0.14
Granular Subbase	0.06 to 0.09
Open Graded Base	0.06 to 0.14
Rubblized Concrete	0.14 to 0.3

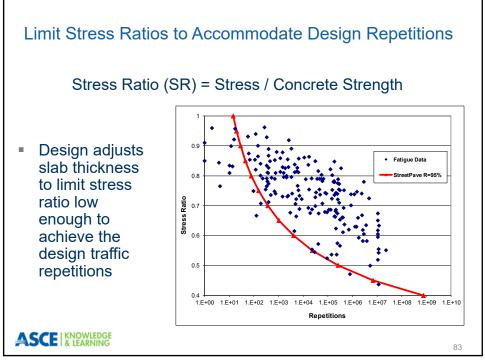


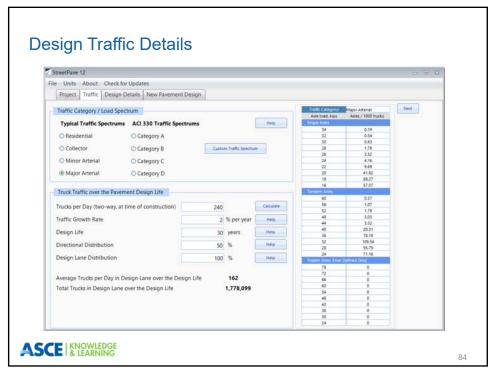


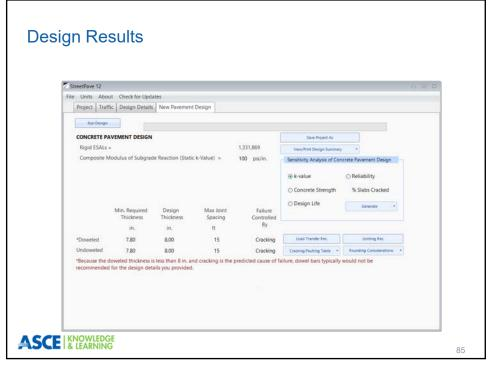
Single Axles		Tandem Axles	
Axle Load (kip)	Axles/1,000 Trucks	Axle Load (kip)	Axles/1,000 Trucks
34	0.19	60	0.57
32	0.54	56	1.07
30	0.63	52	1.79
28	1.78	48	3.03
26	3.52	44	3.52
24	4.16	40	20.31
22	9.69	36	78.19
20	41.82	32	109.54
18	68.27	28	95.79
16	57.07	24	71.16

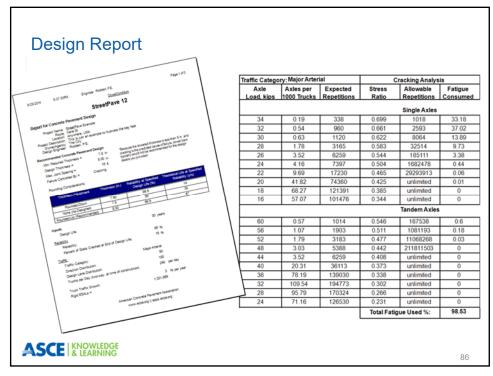


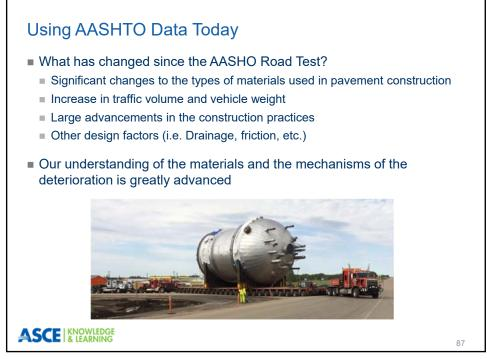


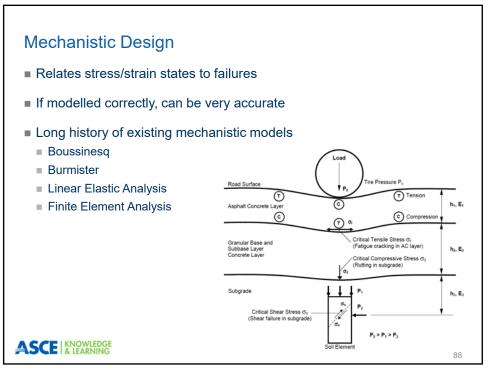


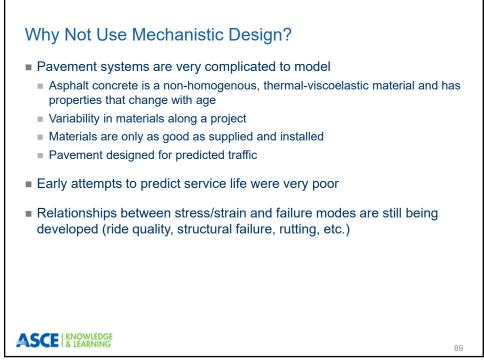


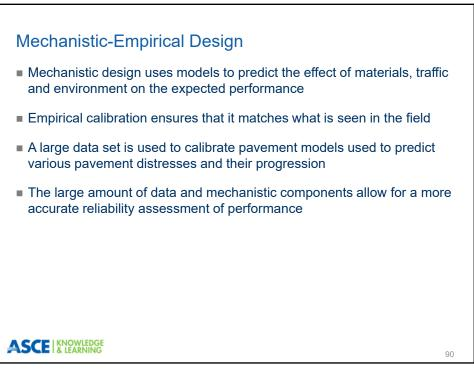












AASHTOWare Pavement ME Design 2.0		
	avement Design	
	ASHO	
Database/Enterprise Login	About Pavement ME Design	
Database/Enterprise Login		
Database/Enterprise Login	About Pavement ME Design AASHTOWare® Mechanistic-Empirical Pavement Design Copyright: AASHTOWare® 2013 License status Activation Failed	
Database/Enterprise Login Open ME Design with database connection. Login:	About Pavement ME Design AASHTOWare® Mechanistic-Empirical Pavement Design Copyright: AASHTOWare® 2013 License status Activation Failed	



